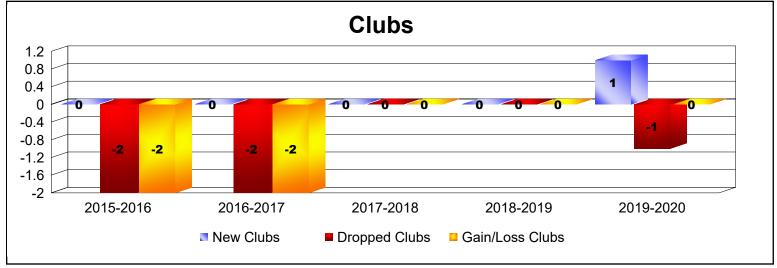
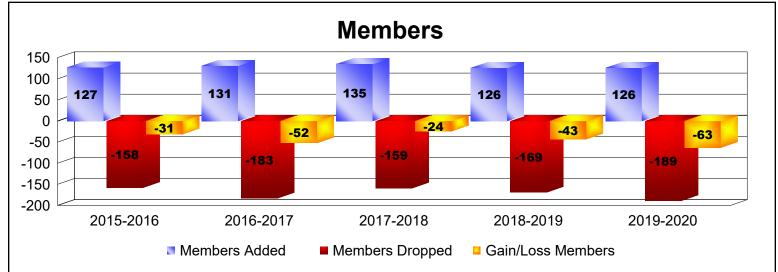
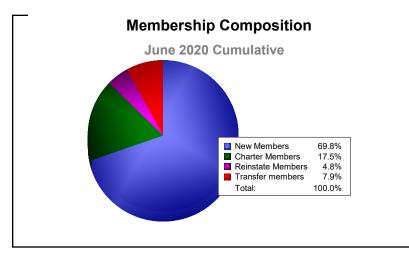
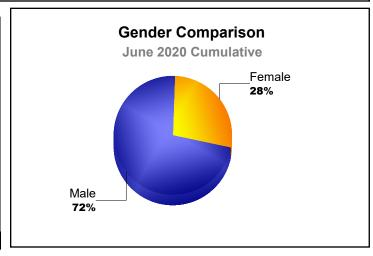
District 10 As of June 2020 Cumulative

Year	New Clubs	Dropped Clubs	Gain/ Loss Clubs	New Members	Charter Members	Reinstate Members	Transfer Members	Total Member Added	Total Members Dropped	Gain/ Loss Members
2015-2016	0	-2	-2	120	0	5	2	127	-158	-31
2016-2017	0	-2	-2	122	0	6	3	131	-183	-52
2017-2018	0	0	0	125	3	5	2	135	-159	-24
2018-2019	0	0	0	96	0	26	4	126	-169	-43
2019-2020	1	-1	0	88	22	6	10	126	-189	-63
Average	0	-1	-1	110	5	10	4	129	-172	-43









MBR0065 Page 1 of 1 7/7/2020 3:39:11AM